### WRIGHT STEEL SELF-DUMPING HOPPERS-BUILT TO YOUR CHOICE OF 3 DUTY RATINGS

| ·····          |                            |                |                  |                  | 2110 201                    |  |                              | - 0. 0                                       |                 |                |                  |  |  |  |
|----------------|----------------------------|----------------|------------------|------------------|-----------------------------|--|------------------------------|--|-----------------|----------------|------------------|--|--|--|
|                | AVY DUTY                   |                |                  | HEAVY D          | UTY<br>S, SERIES 7          | 7  |                              |  |                 | \$ 55          |                  |  |  |  |
|                | K HOPPER                   |                |                  |                  | CK HOPPEF                   |  |                              | HOPPERS, SERIES 55<br>1/8" THICK HOPPER BODY |                 |                |                  |  |  |  |
| 1/4" THICK     |                            | BODT           |                  |                  |                             | N BOD I  |                              |  |                 |                | /T               |  |  |  |
| 2 1/2" \\/\D   | E ROCKER                   | c              |                  | 3/16" THI        | DE ROCKEF                   | )c   | 3/                           | '16" Thi(<br>•1/2" Wie                       |                 |                |                  |  |  |  |
| 2-1/2 WID      |                            |                | ida NOM A        |                  | These Sizes                 |  | 2.                           | ·1/2 VVIL                                    |                 | NENO           |                  |  |  |  |
| E              | )                          | Plastic L      | las NOW A        | VAILABLE IN      | These Sizes                 |  | FEATURES                     | COMMO  |                 |                | 19               |  |  |  |
|                | $\leq$                     |                |                  | ьN               | $\mathcal{M}_{\mathcal{A}}$ |  |                              |  |                 |                |                  |  |  |  |
|                |                            |                |                  |                  | -4                          | 1. STACKING I  |                              |  |                 |                | MIZE             |  |  |  |
| $  \rangle$    |                            | 1              | /                |                  | JONES 5                     |  | STACK HOPPE                  |  |                 |                |                  |  |  |  |
|                | CONTA                      | ст /           | 14               |                  |                             | 2. STURDY, U   |                              |  |                 |                |                  |  |  |  |
|                | US FO                      |                | 10               |                  |                             |  |                              |  |                 |                | TO MAINTAIN.     |  |  |  |
|                | 10+ PRIC                   |                |                  |                  | TY LOCK 5                   | > 3. EXTENDING   |                              |  | G LIP PREV      | VENT SIDE      | WAYS             |  |  |  |
|                |                            |                | -61              | <u> / AND</u> A  | AFREE <                     | SCATTERIN<br>4. SMOOTH FOR<br>4. | G OF MATERI                  |  |                 |                |                  |  |  |  |
| I E            | 4                          |                |                  | > SAFETY (       | CHAIN TO 🤇                  |  | A STRENGTH                   |  |                 | IND POUR       | INGLIP           |  |  |  |
|                |                            |                |                  |                  | HOPPER ~                    | 5. GRAY FINIS  |                              |  |                 |                |                  |  |  |  |
|                |                            |                |                  |                  |                             | 6. CONTINUO  |                              |  |                 |                |                  |  |  |  |
|                | $\sim$                     |                | <u></u>          | 4                |                             |  | RIPPING. (IF YC              |  |                 |                |                  |  |  |  |
|                | $\overline{\mathbf{C}}$    | The state      |                  | MA               | $\Lambda N$                 |  | AND WE'LL "V                 |  |                 |                |                  |  |  |  |
|                |                            |                |                  | V                | V V                         | 7. 90 DAY MAI  |                              |  |                 | _ 0            | 0                |  |  |  |
| HOPPER         |                            | · ·            | A                | В                | С                           | D  | E                            |  | SPECI           |                | STEEL OR         |  |  |  |
| ORDER          | CONTENT                    | WEIGHT         | OVERALL          | OVERALL          | OVERALL                     | FORK   | POURING                      | APPROX.                                      | HOPPER          |                | PLASTIC*         |  |  |  |
| NUMBER         | CAPACITY                   | CAPACITY       | HEIGHT           | WIDTH            | LENGTH                      | OPENING  | LIP                          | WEIGHT                                       | 1-3             | 4-9            | LIDS EA.         |  |  |  |
| 2577           | 1/4 cu yd                  | 4000#          | 22-1/4           | 33-3/4           | 44-3/4                      | 3 by 22-1/2  | 0                            | 323 lb.                                      | \$678           | \$638          | \$259            |  |  |  |
| 2555           | 1/4 cu yd                  | 3000#          | 22-1/4           | 33-3/4           | 44-3/4                      | 3 by 22-1/2  | 0                            | 268 lb.                                      | \$602           | \$566          | \$259            |  |  |  |
| 3399           | 1/3 cu yd                  | 5000#          | 32-1/2           | 31-3/4           | 52-1/2                      | 3 by 20-1/2  | 3                            | 435 lb.                                      | \$831           | \$783          | \$325            |  |  |  |
| 3377           | 1/3 cu yd                  | 4000#          | 32-1/2           | 31-3/4           | 52-1/2                      | 3 by 20-1/2  | 3                            | 408 lb.                                      | \$754           | \$710          | \$325            |  |  |  |
| 3355           | 1/3 cu yd                  | 3000#          | 32-1/2           | 31-3/4           | 52-1/2                      | 3 by 20-1/2  | 3                            | 340 lb.                                      | \$626           | \$589          | \$325            |  |  |  |
| 5099           | 1/2 cu yd                  | 5000#          | 32-1/2           | 37-3/4           | 52-1/2                      | 3 by 20-1/2  | 3                            | 489 lb.                                      | \$907           | \$854          | \$344            |  |  |  |
| 5077           | 1/2 cu yd                  | 4000#          | 32-1/2           | 37-3/4           | 52-1/2                      | 3 by 20-1/2  | 3                            | 445 lb.                                      | \$824           | \$776          | \$344            |  |  |  |
| 5055           | 1/2 cu yd                  | 3000#          | 32-1/2           | 37-3/4           | 52-1/2                      | 3 by 20-1/2  | 3                            | 363 lb.                                      | \$763           | \$718          | \$344            |  |  |  |
| 7599           | 3/4 cu yd                  | 6000#          | 36-1/2           | 39-3/4           | 58-3/4                      | 3 by 28-1/2  | 3                            | 547 lb.                                      | \$1014          | \$955          | \$382*           |  |  |  |
| 7577           | 3/4 cu yd                  | 5000#          | 36-1/2           | 39-3/4           | 58-3/4                      | 3 by 28-1/2  | 3                            | 524 lb.                                      | \$939           | \$884          | \$382*           |  |  |  |
| 7555           | 3/4 cu yd                  | 4000#          | 36-1/2           | 39-3/4           | 58-3/4                      | 3 by 28-1/2  | 3                            | 437 lb.                                      | \$803           | \$756          | \$382*           |  |  |  |
| 10099<br>10077 | 1 cu yd                    | 6000#<br>6000# | 39-3/4<br>39-3/4 | 39-3/4<br>39-3/4 | 63-1/2<br>63-1/2            | 3 by 28-1/2<br>3 by 28-1/2   | 3                            | 610 lb.<br>584 lb.                           | \$1107          | \$1042         | \$401*           |  |  |  |
| 10077          | 1 cu yd<br>1 cu yd         | 4000#          | 39-3/4           | 39-3/4           | 63-1/2                      | 3 by 28-1/2  | 3                            | 461 lb.                                      | \$1032<br>\$898 | \$972<br>\$845 | \$401*<br>\$401* |  |  |  |
| 15099          | 1-1/2 cu yd                | 6000#          | 39-3/4           | 57-3/4           | 63-1/2                      | 3 by 28-1/2  | 3                            | 733 lb.                                      | \$1317          | \$1240         | \$554*           |  |  |  |
| 15077          | 1-1/2 cu yd<br>1-1/2 cu yd | 6000#          | 39-3/4           | 57-3/4           | 63-1/2                      | 3 by 28-1/2  | 3                            | 700 lb.                                      | \$1241          | \$1168         | \$554*           |  |  |  |
| 15055          | 1-1/2 cu yd                | 4000#          | 39-3/4           | 57-3/4           | 63-1/2                      | 3 by 28-1/2  | 3                            | 540 lb.                                      | \$1241          | \$957          | \$554*           |  |  |  |
| 20099          | 2 cu yd                    | 6000#          | 46               | 57-3/4           | 64                          | 3 by 28-1/2  | 11-1/2                       | 790 lb.                                      | \$1480          | \$1393         | \$640*           |  |  |  |
| 20077          | 2 cu yd                    | 6000#          | 46               | 57-3/4           | 64                          | 3 by 28-1/2  | 11-1/2                       | 756 lb.                                      | \$1408          | \$1326         | \$640*           |  |  |  |
| 20055          | 2 cu yd                    | 4000#          | 46               | 57-3/4           | 64                          | 3 by 28-1/2  | 11-1/2                       | 584 lb.                                      | \$1140          | \$1073         | \$640*           |  |  |  |
| 25099          | 2-1/2 cu yd                | 6000#          | 55               | 46-3/4           | 70-1/2                      | 3 by 28-1/2  | 20                           | 855 lb.                                      | \$1624          | \$1528         | \$507            |  |  |  |
| 26099          | 2-1/2 cu yd                | 6000#          | 46               | 69-3/4           | 64                          | 3 by 28-1/2  | 11-1/2                       | 926 lb.                                      | \$1624          | \$1528         | \$717            |  |  |  |
| 26077          | 2-1/2 cu yd                | 5000#          | 46               | 69-3/4           | 64                          | 3 by 28-1/2  | 11-1/2                       | 838 lb.                                      | \$1468          | \$1382         | \$717            |  |  |  |
| 26055          | 2-1/2 cu yd                | 4000#          | 46               | 69-3/4           | 64                          | 3 by 28-1/2  | 11-1/2                       | 700 lb.                                      | \$1252          | \$1179         | \$717            |  |  |  |
| 30099          | 3 cu yd                    | 6000#          | 55               | 57-3/4           | 70-1/2                      | 3 by 28-1/2  | 20                           | 960 lb.                                      | \$1785          | \$1680         | \$668*           |  |  |  |
| 30077          | 3 cu yd                    | 5000#          | 55               | 57-3/4           | 70-1/2                      | 3 by 28-1/2  | 20                           | 931 lb.                                      | \$1624          | \$1528         | \$668*           |  |  |  |
| 30055          | 3 cu yd                    | 4000#          | 55               | 57-3/4           | 70-1/2                      | 3 by 28-1/2  | 20                           | 704 lb.                                      | \$1369          | \$1288         | \$668*           |  |  |  |
| 40099          | 4 cu yd                    | 6000#          | 55               | 79-3/4           | 70-1/2                      | 3 by 42-1/2  | 20                           | 1210 lb.                                     | \$2212          | \$2082         | \$878            |  |  |  |
| 50099          | 5 cu yd                    | 6000#          | 55               | 99-3/4           | 70-1/2                      | 3 by 42-1/2  | 20                           | 1340 lb.                                     | \$2590          | \$2438         | \$956            |  |  |  |
| 60099          | 6 cu yd                    | 6000#          | 55               | 119-3/4          | 70-1/2                      | 3 by 42-1/2  | 20                           | 1475 lb.                                     | \$2955          | \$2781         | N/A              |  |  |  |
|                |                            |                |                  | TION, ITEM #99   | 9950                        | NOTE: All dimer<br>are critical, you   | nsions are ap                | proximate                                    | and may         | vary sligh     | tly – if any     |  |  |  |
|                | TAINLESS PRIC              |                |                  | REIGHT RATES     | AND PARTS                   | are critical, you<br>Dim. B. Steel Lid   | must specify<br>Is are 11 GA | . inside no                                  | pper width      | approx. 3      | -1/2" from       |  |  |  |
| SPECIAL WI     | DINS ARE AVA               | ILADLE IF NE   | 0233ART          | - All 51265      |                             |  |                              | Option                                       | al Casters      | s/Add to 0     | ost              |  |  |  |
|                | atures: Mus                |                |                  |                  |                             |  |                              |  | riced Per       | ,              |                  |  |  |  |
|                | For Crane Ha               |                |                  |                  | Dick Jone                   | s Sales Inc.   |                              | 2 S  | wivels An       | d 2 Rigids     | 3                |  |  |  |

- A. Lift Lugs For Crane Handling-\$172 <u>Capacity</u> only <u>4000</u>;
  B. 3 Way Entry Base (Note-Adds 3 " To Overall Height)-Add \$182
  C. Chain Latch Release For Overhead

- Dumping-Add \$76
- Legs On Base (Specify Underclearance)-\$125 Stainless Steel-Call D.
- E.
- Special Design Requirements-Call Safety Chain-FREE F. G
- H. Stacking Lugs For 1½ Cu. Yd. Up-Stack Only Empty-\$182
- Optional Paint Colors If Other Than Standard Gray/Add to cost of hopper
  - 1/4 Thru 3/4 Cu. Yd.–Add \$19 1 Thru 2½ Cu. Yd.–Add \$25 3 thru 5 Cu. Yd.–Add \$35 Lids other than Gray paint add \$40

  - Yellow, Orange, Blue, Red and Black are in stock.

is a National Distributor for Wright Hoppers www.dickjonessales.com Be sure to get a

direct quote from us

See Our Website For Open-Ended & Low-Profile Styles

Caster capacity per set 4" - 2800 lbs. 6"+8" - 4400 lbs. However, the Hopper itself retains its own weight capacity. OTHER TYPES OF CASTERS AVAILABLE FOR OVERALL HEIGHT WITH CASTERS, ADD 5" FOR 4" CASTERS, 7" FOR 6" CASTERS AND 9" FOR 8" CASTERS.

#8802

#8806

#6602

#6606

#4402

#4406

8" Steel

6" Steel

4" Steel

8" Polyurethane

6" Polyurethane

4" Polyurethane

\$313.00

\$435.00

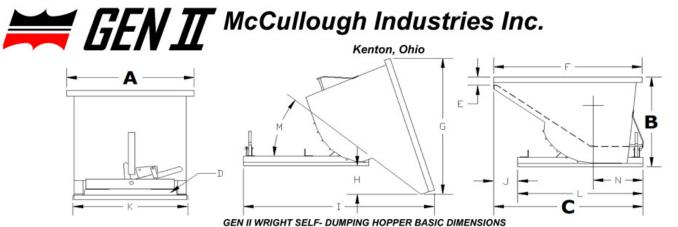
\$243.00

\$382.00

\$208.00

\$286.00

PLEASE ORDER FROM DICK JONES SALES, INC. 258 BALTIMORE ST., P.O. BOX 141, HANOVER, PA 17331 E-MAIL: dickjones@dickjonessales.com CALL TOLL FREE (800) 441-9955 FAX (800) 253-4036 VISA/MASTERCARD/AMERICAN EXPRESS ACCEPTED



#### DUMP DUMP CLEARANCE DUMP CENTER of PART NUMBER OVER ALL OVER ALL OVER ALL FORK POURING CONTAINER FRONT CLEARANCE BASE BASE DUMF APPROX. WEIGHT CAPACITY WIDTH HEIGHT LENGTH LENGTH ANGLE GRAVITY HEIGHT BOTTOM LENGTH (A) (B) (C) (D) (E) (F) (G) (H) (1) (J) (K) (L) (M) (N) 2555 33 3/4 22 1/4" 44 3/4 3" by 22 1/2 41 3/4" 4 3/4 30 1/2 19 3/4 285 lb. 1/4 cu yd 40 2 1/2 49 3/4 40 40 1/4 cu yd 2577 33 3/4 22 1/4" 44 3/4" 3" by 22 1/2" 0 41 3/4 40 2 1/2 49 3/4 4 3/4 30 1/2 40' 40' 19 3/4 300 lb 1/3 cu yd 3355 31 3/4 32 1/2 52 1/2 3" by 20 1/2 3 51 1/4 49 1/2 3 1/2 66 2 1/2 28 1/2 50' 38 22 3/4 340 lb 1/3 cu yd 3377 31 3/4 32 1/2" 52 1/2" 3" by 20 1/2" 3 \* 51 1/4" 49 1/2" 3 1/2 66' 2 1/2 28 1/2" 50' 38 22 3/4 370 lb. 32 1/2 52 1/2 38 1/3 cu vd 3399 31 3/4 3" by 20 1/2" 3 51 1/4 49 1/2 3 1/2 66' 2 1/2 28 1/2 50' 22 3/4 410 lb. 5055 37 3/4 32 1/2 52 1/2" 51 1/4 49 1/2" 50' 38 1/2 cu yd 3" by 20 1/2" 3 3 1/2' 66' 2 1/2 28 1/2 22 3/4 375 lb. 1/2 cu yd 5077 37 3/4 32 1/2 52 1/2 51 1/4 49 1/2 3 1/2' 2 1/2 28 1/2 50' 38 22 3/4 405 lb. 3" by 20 1/2" 3 66 445 lb. 1/2 cu yd 5099 37 3/4 32 1/2 52 1/2 3" by 20 1/2" 3 51 1/4 49 1/2" 3 1/2 66 2 1/2 28 1/2 50' 38 22 3/4 7555 36 1/2" 58 3/4" 39' 24 1/2 437 lb. 3/4 cu yd 39 3/4 3" by 28 1/2" 3 58 " 57 9 71 3/4 8 3/4 36 1/2" 50' 3/4 cu yd 7577 39 3/4 36 1/2 58 3/4 3" by 28 1/2 3 58 57 9' 71 3/4 8 3/4 36 1/2 50' 39 24 1/2 511 lb. 3/4 cu yd 7599 39 3/4 36 1/2" 58 3/4" 3" by 28 1/2" 3 58 " 57" 9' 71 3/4" 8 3/4 36 1/2" 50' 39 24 1/2 551 lb 1 cu yd 10055 39 3/4 39 3/4' 63 1/2" 3" by 28 1/2" 3 63 1/2 60 3/4" 7 78 3/4 9 1/2 36 1/2 54 31\* 25 1/2 487 lb. 1 cu yd 10077 39 3/4 39 3/4 63 1/2" 3" by 28 1/2" 3 63 1/2" 60 3/4" 7 78 3/4 9 1/2 36 1/2" 54 31° 25 1/2 562 lb 54 31 1 cu yd 10099 39 3/4 39 3/4 63 1/2 3" by 28 1/2" 3 63 1/2 60 3/4" 7 78 3/4 9 1/2 36 1/2 25 1/2 602 lb. 15055 57 3/4 54 553 lb. 1 1/2 cu vd 39 3/4' 63 1/2" 3" by 28 1/2" 3' 63 1/2" 60 3/4" 78 3/4 9 1/2 36 1/2 31 25 1/2 15077 57 3/4 39 3/4 60 3/4" 78 3/4 36 1/2 54 31° 25 1/2 63 1/2 63 1/2 9 1/2 675 lb. 1 1/2 cu yd 3" by 28 1/2" 3 1 1/2 cu yd 15099 57 3/4 39 3/4 63 1/2 3" by 28 1/2" 63 1/2 60 3/4 78 3/4 9 1/2 36 1/2 54 31 25 1/2 715 lb. 57 3/4 54 38' 28 1/4 2 cu yd 20055 46' 64 3" by 28 1/2" 11 1/2 64 1/4 64 1/4 9 3/4 83 3/4 9 3/4 36 1/2 620 lb. 57 3/4" 46" 64" 11 1/2 64 1/4" 64 1/4" 83 3/4" 36 1/2 54 38' 28 1/4 765 lb. 2 cu yd 20077 3" by 28 1/2 9 3/4 9 3/4 2 cu yd 20099 57 3/4" 46" 64" 3" by 28 1/2" 11 1/2" 64 1/4" 64 1/4" 9 3/4" 83 3/4" 9 3/4 36 1/2 54' 38' 28 1/4 805 lb 2 1/2 (w) cu yd 26055 69 3/4 46" 64" 3" by 28 1/2" 11 1/2 64 1/4" 64 1/4" 9.3/4 83 3/4" 9.3/4 36 1/2 54 38 28 1/4 700 lb 2 1/2 (w) cu yd 26077 69 3/4" 46" 64" 3" by 28 1/2" 11 1/2" 64 1/4" 64 1/4" 9 3/4 83 3/4" 9 3/4 36 1/2" 54 38 28 1/4 820 lb. 2 1/2 (w) cu vd 26099 69 3/4 46" 64 3" by 28 1/2" 11 1/2 64 1/4 64 1/4" 9 3/4 83 3/4 9 3/4 36 1/2 54 38 28 1/4 926 lb. 55" 25099 46 3/4 70 1/2 70 1/2" 73 36 1/2" 54 32 2 1/2 (n) cu yd 3" by 28 1/2" 20' 10" 93 3/4 15' 30 1/2 860 lb. 30055 57 3/4 55" 70 1/2 70 1/2 73 10 36 1/2 54 32 30 1/2 780 lb. 3 cu yd 3" by 28 1/2" 20' 93 3/4 15' 55" 73 54 3 cu yd 30077 57 3/4 70 1/2 3" by 28 1/2" 20' 70 1/2 10" 93 3/4 15' 36 1/2 32 30 1/2 875 lb. 3 cu yd 30099 57 3/4" 55" 70 1/2 3" by 28 1/2" 20" 70 1/2" 73" 10" 93 3/4 15' 36 1/2" 54 32 30 1/2 971 lb 4 cu yd 40099 79 3/4" 55" 70 1/2 3" by 42 1/2" 20' 70 1/2" 73 10' 93 3/4" 15' 36 1/2 54 32 30 1/2 1203 lb 5 cu yd 50099 99 3/4" 55" 70 1/2" 3" by 42 1/2" 20' 70 1/2" 73 10" 93 3/4" 15' 36 1/2" 54 32' 30 1/2 1410 lb 6 cu yd 60099 119 3/4 55" 70 1/2" 3" by 42 1/2" 20' 70 1/2" 73 10" 93 3/4" 15' 36 1/2 54 32 30 1/2 1635 lb.

Note: All dimensions are approximate some dimensions may vary slightly per hopper \* For inside container width subtract approximately 3 3/4" from dimension ( A )

www.dickjonessales.com/wright.html



#### Low Profile Self-Dumping Hoppers

|         |                     | Overall   | Overall | Overall       | Weight  | Approx. | Price Each |           |     |  |  |
|---------|---------------------|-----------|---------|---------------|---------|---------|------------|-----------|-----|--|--|
| Item #  | Capacity            | Width     | Height  | Height Length |         | Weight  | 1 to 3     | 4 to 9    | 10+ |  |  |
| 2555LP  | 1/4 yd <sup>3</sup> | 31 in     | 17"     | 43*           | 4000 lb | 193 lb  | \$559.00   | \$524.00  |     |  |  |
| 3355LP  | 1/3 yd3             | 41 in     | 17"     | 43*           | 4000 lb | 238 lb  | \$667.00   | \$625.00  | С   |  |  |
| 5055LP  | 1/2 yd3             | 62 in     | 17*     | 43*           | 4000 lb | 287 lb  | \$730.00   | \$684.00  | Ă   |  |  |
| 7577LP  | 3/4 yd3             | 48 1/2 in | 24"     | 55 3/4"       | 5000 lb | 429 lb  | \$1023.00  | \$959.00  | L.  |  |  |
| 10077LP | 1 yd <sup>a</sup>   | 63 1/2 in | 24"     | 55 3/4"       | 5000 lb | 493 lb  | \$1052.00  | \$986.00  | L   |  |  |
| 15077LP | 1-1/2 yd3           | 62 in     | 24"     | 75*           | 4000 lb | 679 lb  | \$1344.00  | \$1260.00 |     |  |  |

Prices per set of 2 swivel and 2 rigid or 4 swivel (Specify)

Special Low Profile Only mounting brackets for <u>ALL</u> of our caster sizes adds only 1\* to overall hopper height regardless of wheel diameter. 18\* or 25\* OAH

Optional Pull Chain for Latch Release IF DUMPING OVERHEAD, specify and add \$76.00. Series 55 is 1/8" Steel Hopper with 3/16" Steel Base Series 77 is 3/16" Steel Hopper with 3/16 Steel Base All dimensions are approximate and may vary slightly - IF ANY ARE CRITICAL, YOU MUST SPECIFY.

3/4 cu. yd., 1 cu. yd., and 1-1/2 cu. yd. have a rolled edge on both sides and back

These Low Profile Self-Dumping Hoppers are balanced to tilt 90° to dump the load and then return to its upright, locked position when the hopper is lowered to the ground. All units are continuously welded for strength but if you want "Liquid Tight", <u>specify</u> and we'll "Water-test" at no extra charge. All hoppers are equipped with a base-to-forklift safety chain and a positive latch. A gray finish is standard and other colors are available at a slight extra charge (see our standard hopper page). Stainless Steel also available – Let Us Quote. Casters available on the Low Profile Hopper.

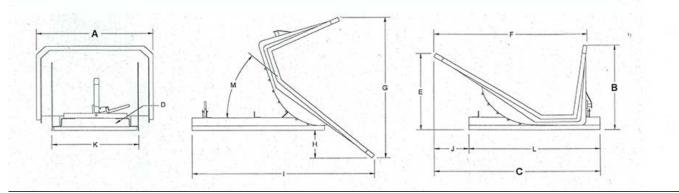
Photo shows our new heavy-duty black plastic lid which is available for our 3/4, 1, 1-1/2, 2 and 3 cubic yard hoppers. This lid offers an alternative of lighter lifting weight

4/26/22, 10:18 AM

Dick Jones Sales, Inc., Master distributors for cabinets, carts, casters, containers, decking, ergonomic equipment, fans, hoists, la... compared to our 11 gauge steel lids which are available for all sizes. Prices are the same for either type.



For handling long loads - lumber, pipe, etc. Dick Jones Sales offers OPEN-SIDED 1 1/2 cubic yard capacity Self-Dumping Hoppers of 3/16" steel (7ga.) <u>all</u> with 6000 lbs. capacity, 68" overall length and a CHOICE of 48", 60" and 72" widths. All models feature a 41° dump angle and a 3" fork opening. Safety chain included. Please contact us with any questions or concerns.




#### OPEN SIDED SELF-DUMPING HOPPER BASIC DIMENSIONS

| PART NUMBER | (A)   | OVER ALL<br>HEIGHT | OVER ALL |           |     |     |     |     |     |     |     |     |     |          |        |           |     |  |  | FORK | FRONT | CONTAINER<br>LENGTH | DUMP<br>CLEARANCE<br>HEIGHT | CLEARANCE<br>BOTTOM | CLEARANCE<br>LENGTH | FRONT | BASE | BASE | DUMP | CAPACITY | APPROX.<br>WEIGHT | PRICE |
|-------------|-------|--------------------|----------|-----------|-----|-----|-----|-----|-----|-----|-----|-----|-----|----------|--------|-----------|-----|--|--|------|-------|---------------------|-----------------------------|---------------------|---------------------|-------|------|------|------|----------|-------------------|-------|
|             |       | (B)                | (B)      | (B)       | (B) | (B) |     | (D) | (E) | (F) | (G) | (H) | (1) | (J)      | (K)    | (L)       | (M) |  |  |      |       |                     |                             |                     |                     |       |      |      |      |          |                   |       |
| 15099-48 OS | 48"   | 37*                | 68"      | 3" by 28" | 33" | 63" | 62" | 12* | 74" | 14" | 36' | 54" | 41* | 6000 lb. | 610 lb | \$1133.00 |     |  |  |      |       |                     |                             |                     |                     |       |      |      |      |          |                   |       |
| 15099-60 OS | 60"   | 37*                | 68*      | 3" by 28" | 33" | 63" | 62" | 12" | 74" | 14' | 36" | 54" | 41* | 6000 lb. | 644 lb | \$1254.00 |     |  |  |      |       |                     |                             |                     |                     |       |      |      |      |          |                   |       |
| 15099-72 OS | . 72* | 37"                | 68"      | 3" by 42" | 33* | 63" | 62" | 12" | 74" | 14" | 50" | 54" | 41" | 6000 lb. | 704 lb | \$1431.00 |     |  |  |      |       |                     |                             |                     |                     |       |      |      |      |          |                   |       |

Part Number\_\_\_99-\_\_OS Series "99" 3/16" Steel ( 7 Gauge ) Hopper with 1/4" Steel Base

Note: All dimensions are approximate some dimensions may vary slightly per hopper.

Standard color gray - other colors available









STANDARD SELF-DUMPING HOPPERS

OPEN SIDED SELF-DUMPING HOPPERS

LOW PROFILE DUMPING HOPPERS

» HOPPER ACCESSORIES

# <u>Wrigh</u>T

- **Bump-Release Hoppers**
- ✓ Safely and efficiently moves and stores materials.
- ✓ Dumps on contact with roll-off container.
- ✓ Automatically returns to upright position after unloading.

#### Proudly manufactured in America since 1965.

|             |         |                  |                   |         |             |       |           |                             |                             |                             | -     | -             |      |               |                   |        |
|-------------|---------|------------------|-------------------|---------|-------------|-------|-----------|-----------------------------|-----------------------------|-----------------------------|-------|---------------|------|---------------|-------------------|--------|
| CAPACITY    | PART    | OVERALL<br>WIDTH | OVERALL<br>HEIGHT | OVERALL | FORK        | POUR  | CONTAINER | DUMP<br>CLEARANCE<br>HEIGHT | DUMP<br>CLEARANCE<br>BOTTOM | DUMP<br>CLEARANCE<br>LENGTH | FRONT | BASE<br>WIDTH | BASE | DUMP<br>ANGLE | APPROX.<br>WEIGHT | PRICE  |
| 1/3 CU YD   | 3355BR  | 31.75*           | 32.5"             | 56.5"   | 3" BY 20.5" | 3"    | 51.25*    | 49.5"                       | 3.5*                        | 66"                         | 2.5*  | 28.5"         | 54"  | 38°           | 375 LB            | \$902  |
| 1/3 CU YD   | 3377BR  | 31.75*           | 32.5*             | 56.5"   | 3" BY 20.5" | 3*    | 51.25*    | 49.5*                       | 3.5*                        | 66"                         | 2.5*  | 28.5"         | 54"  | 38°           | 445 LB            | \$990  |
| 1/3 CU YD   | 3399BR  | 31.75*           | 32.5"             | 56.5"   | 3" BY 20.5" | 3"    | 51.25*    | 49.5"                       | 3.5*                        | 66"                         | 2.5*  | 28.5"         | 54"  | 38°           | 475 LB            | \$1056 |
| 1/2 CU YD   | 5055BR  | 31.75*           | 32.5*             | 56.5"   | 3" BY 26.5" | 3*    | 51.25*    | 49.5"                       | 3.5*                        | 66"                         | 2.5*  | 28.5"         | 54"  | 38°           | 398 LB            | \$956  |
| 1/2 CU YD   | 5077BR  | 31.75*           | 32.5"             | 56.5"   | 3" BY 26.5" | 3"    | 51.25*    | 49.5"                       | 3.5*                        | 66"                         | 2.5*  | 28.5"         | 54"  | 38°           | 480 LB            | \$950  |
| 1/2 CU YD   | 5099BR  | 31.75*           | 32.5"             | 56.5"   | 3" BY 26.5" | 3*    | 51.25*    | 49.5"                       | 3.5*                        | 66"                         | 2.5*  | 28.5"         | 54"  | 38°           | 520 LB            | \$1062 |
| 3/4 CU YD   | 7555BR  | 39.75*           | 36.5*             | 62.75*  | 3" BY 28.5" | 3"    | 58"       | 58"                         | 9"                          | 71.75*                      | 8.75* | 36.5*         | 54"  | 39°           | 472 LB            | \$1150 |
| 3/4 CU YD   | 7577BR  | 39.75*           | 36.5*             | 62.75*  | 3" BY 28.5" | 3*    | 58"       | 58"                         | 9*                          | 71.75*                      | 8.75* | 36.5*         | 54"  | 39°           | 559 LB            | \$1242 |
| 3/4 CU YD   | 7599BR  | 39.75*           | 36.5*             | 62.75*  | 3" BY 28.5" | 3"    | 58"       | 58"                         | 9*                          | 71.75*                      | 8.75* | 36.5*         | 54"  | 39°           | 590 LB            | \$1312 |
| 1 CU YD     | 10055BR | 39.75*           | 39.75*            | 67.5*   | 3" BY 28.5" | 3*    | 63.5"     | 60.75*                      | 7*                          | 78.75*                      | 9.5*  | 36.5*         | 58"  | 31°           | 496 LB            | \$1124 |
| 1 CU YD     | 10077BR | 39.75*           | 39.75*            | 67.5*   | 3" BY 28.5" | 3"    | 63.5*     | 60.75*                      | 7*                          | 78.75*                      | 9.5*  | 36.5"         | 58"  | 31°           | 619 LB            | \$1401 |
| 1 CU YD     | 10099BR | 39.75*           | 39.75*            | 67.5*   | 3" BY 28.5" | 3*    | 63.5"     | 60.75*                      | 7*                          | 78.75*                      | 9.5*  | 36.5*         | 58"  | 31°           | 650 LB            | \$1472 |
| 1 1/2 CU YD | 15055BR | 57.75*           | 39.75*            | 67.5"   | 3" BY 28.5" | 3"    | 63.5*     | 60.75*                      | 7*                          | 78.75*                      | 9.5*  | 36.5"         | 58"  | 31°           | 575 LB            | \$1305 |
| 1 1/2 CU YD | 15077BR | 57.75*           | 39.75*            | 67.5*   | 3" BY 28.5" | 3"    | 63.5"     | 60.75*                      | 7*                          | 78.75*                      | 9.5*  | 36.5"         | 58"  | 31°           | 735 LB            | \$1665 |
| 1 1/2 CU YD | 15099BR | 57.75°           | 39.75*            | 67.5*   | 3" BY 28.5" | 3"    | 63.5"     | 60.75*                      | 7*                          | 78.75*                      | 9.5*  | 36.5"         | 58"  | 31°           | 773 LB            | \$1926 |
| 2 CU YD     | 20055BR | 57.75*           | 46"               | 68"     | 3" BY 28.5" | 11.5" | 64.25*    | 64.25"                      | 9.75*                       | 83.75*                      | 9.75* | 36.5*         | 58"  | 38°           | 619 LB            | \$1402 |
| 2 CU YD     | 20077BR | 57.75°           | 46"               | 68"     | 3" BY 28.5" | 11.5" | 64.25*    | 64.25"                      | 9.75*                       | 83.75*                      | 9.75* | 36.5"         | 58"  | 38°           | 791 LB            | \$1793 |
| 2 CU YD     | 20099BR | 57.75*           | 46"               | 68"     | 3" BY 28.5" | 11.5" | 64.25"    | 64.25"                      | 9.75*                       | 83.75*                      | 9.75* | 36.5*         | 58"  | 38°           | 830 LB            | \$1882 |

## The WRIGHT<sup>™</sup> one!

McCullough

Industries